The New Miraj Education Society's

Kanya Mahavidyalaya, Miraj

(Internal Quality Assurance Cell)

Academic Year: 2020-21

STUDENTS FEEDBACK ON CURRICULUM

Overall Analysis Report

(Total <u>269</u> Responses)

Question No	Evaluation Point	Response in Percentage %				
		Excellent	Good	Satisfactory	Poor	
1	The syllabus was	29	67.7	1.86	1.5	
2	Whether syllabus was career oriented	33.5	57.6	6.3	2.6	
3	Whether the syllabus is related regarding syllabus	22.3	61.7	12.3	3.7	
4	Availability of text book/study material	34.9	52.8	8.9	3.3	
5	Emphasis on values and ethics	29	59.5	8.6	03	
6	Usefulness of tests and assignments	34.2	53.9	7.1	4.8	
7	The syllabus covered in the class	30.5	55.8	9.7	4.1	
8	Interest generated by the teachers regarding syllabus	36.8	51.7	8.6	03	
9	Academic relevance between examination and syllabus	28.6	62.8	5.6	03	
10	Books prescribed as reference material	24.9	57.6	11.5	5.9	
11	Organization of co- curricular and extra- curricular activities	29.7	56.1	8.9	5.2	
12	The usefulness of the curricular for the community/society	57.6	34.6	5.9	1.9	

Regarding Students on curriculum, four-point Likert type scale was used to measure the responses from excellent to poor. For this purpose, 269 students randomly selected from previous batches. The percentage was calculated by analyzing the reactions to each point and the information of the suggested matters was sent to the management for further action.

D. Madluwi Coordinator, IQAC



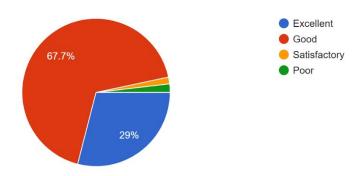


GRAPHICAL ANALYSIS

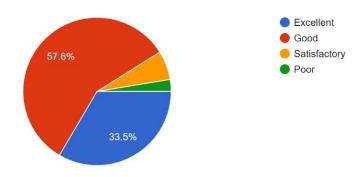


The syllabus was

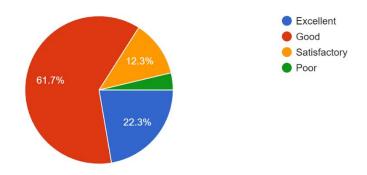
269 responses



Whether syllabus was career oriented 269 responses



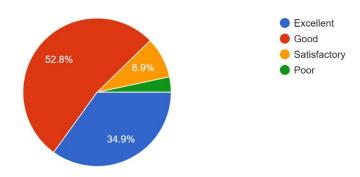
Whether the syllabus is related regarding syllabus 269 responses



Availability of textbook/study materials

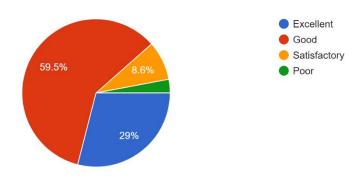
269 responses



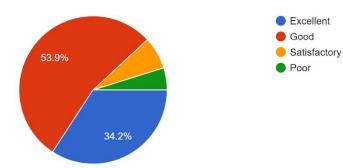


Emphasis on values and ethics

269 responses



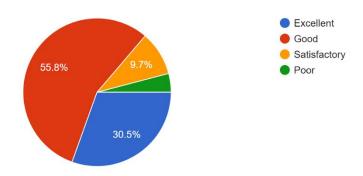
Usefulness of tests and assignments 269 responses



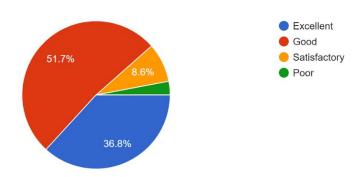
The syllabus covered in the class

269 responses

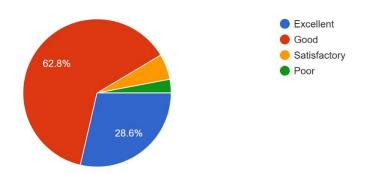




Interest generated by the teachers regarding syllabus ²⁶⁹ responses



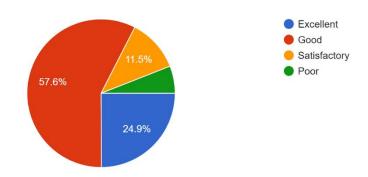
Academic relevance between examination and syllabus 269 responses



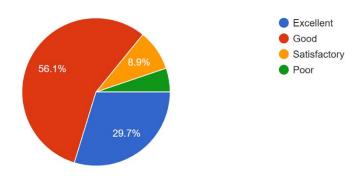
Fairness of evaluation

269 responses

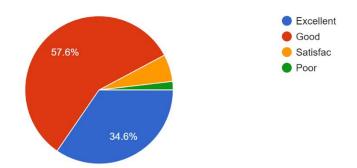




Organization of co-curricular and extra-curricular activities ²⁶⁹ responses



The usefulness of the curriculum for the community/society $_{\rm 269\,responses}$



Kanya Mahavidyalaya, Miraj

(Internal Quality Assurance Cell)

Academic Year: 2020-21

Students Feedback for Teachers

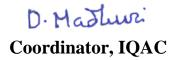
Overall Analysis Report

(A total <u>1737</u> responses for all teachers of all subjects)

Question	Evaluation Point	Response in Percentage %				
No		Excellent (1)	Very Good (2)	Good (3)	Fair (4)	Poor (5)
1	Command over the medium of instruction (Language)	59.99	29.99	16.52	1.27	0.23
2	Class control	43.41	37.42	17.04	1.95	0.17
3	General knowledge/awareness	46.57	31.03	19.40	2.76	0.23
4	Regularity in taking lectures and practices	43.63	33.56	19.68	2.87	0.23
5	Skills in explaining the topic	46.17	33.33	17.78	2.13	0.57
6	General availability/Accessibility to students	38.86	35.29	21.87	3.39	0.57
7	Clarity in Approach/Thinking	39.43	35.46	22.04	2.53	0.51
8	Attitude towards students: Friendly and Motivating	40.41	33.73	22.04	3.33	0.46
9	Willingness to help deserving students by taking extra lectures etc.	37.70	33.56	23.60	4.49	0.63
10	Attitude towards students the subject taught	36.44	35.75	24.00	3.22	0.57
11	Usefulness in counselling: Personal matter/career/placement etc.	34.71	34.36	24.98	4.72	1.20
12	Skill in motivating students for extra-curricular activities	39.26	33.79	23.20	3.01	0.57
13	Teachers' participation in organizing extra-curricular activities	43.29	31.72	21.73	2.36	0.51

14	Command over the subject	45.71	32.58	18.82	2.47	0.40
15	Use of case studies, illustrations, current events, anecdotes in teaching	37.82	37.01	22.27	2.53	0.34
16	Readiness to resolve students doubts, questions etc.	41.33	34.08	21.35	2.76	0.46
17	Motivating to develop interest in the subjects for higher studies	40.52	35.75	19.91	3.22	0.57
18	Skills in making the subjects interesting	41.68	32.35	22.56	3.10	0.28
19	Frequency of asking short questions in the class while teaching	39.09	34.08	21.81	4.43	0.57
20	Use of interactive teaching- seminars, tutorials, quiz, assignments etc.	38.68	35.00	22.39	3.10	0.80
21	Frequency of giving references for further reading	36.67	34.13	23.66	4.49	1.03
22	Conducting periodical tests/questions-answer sessions	39.60	34.19	22.04	3.51	0.63
23	Practice of giving model questions at the end of a topic/portion	40.06	33.33	22.16	3.33	0.51
24	Readiness to assess model answers submitted by students	39.55	33.73	21.87	4.43	0.40
25	Training and preparing students for College/University examinations	44.32	30.80	21.81	2.41	0.63

Regarding students' feedback for teachers, five-point Likert type scale was used to record the responses from excellent to poor. For this purpose, each students had to give feedback to the subject teacher according to the subject they have. A total 1734 feedback was collected. It includes courses in all subjects of B.A./ B. Com/ M. A/ M.Com. A total of 25 parameters were included in the feedback form. The result showed, all questions received excellent, good feedback. The rate of adverse reactions was found to be low. The information of the suggested matters was sent to the management for further action.







GRAPHICAL ANALYSIS



Questions Responses Settings 1,737 responses ★ View in Sheets Accepting responses Individual Summary Question Name of the Student 1,737 responses Sanmati Gajanan Hanshi Anisha balaso Patil Roja Raju Mujawar Anjali sandesh kamble Akanksha mohan more Pratiksha pramod satpute Reshma Shoukat Pathan Aparna Keripale Nanditi jinendra jaganade

Stream 1,737 responses

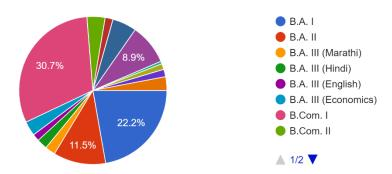
44.7%

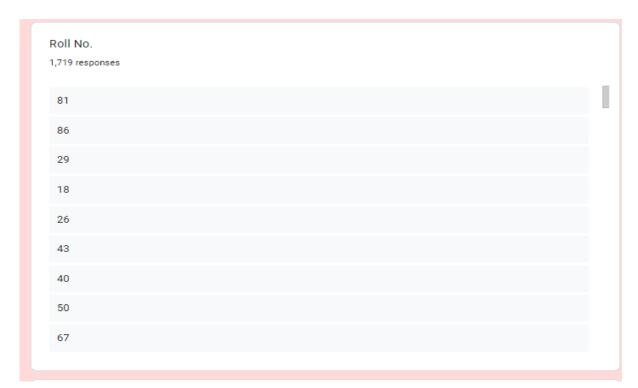
Arts

Commerce

Class/Department



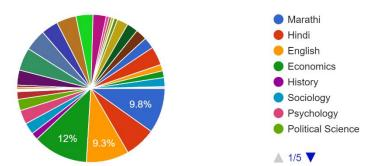




Name of the Teacher 1,737 responses	
Vinayak Vanmore	
Vanmore sir	
Vinayak vanmore	
Ms charushila tasgave	
Ms. Charushila Tasgave	
Charushila tasgave	
Charushila Tasgave	
Kalyani kulkarni	
Ms Charushila Tasgave	

Subject taught

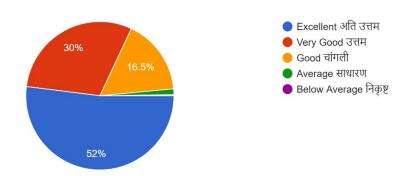
1,737 responses





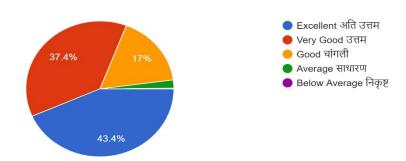
1. Command over the medium of instruction (Language)

1,737 responses

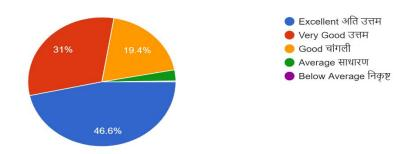


2. Class control

1,737 responses

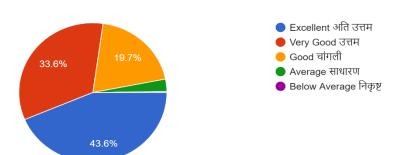


3. General knowledge / awareness



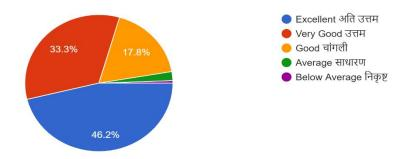
4. Regularity in taking lectures and practical's

1,737 responses



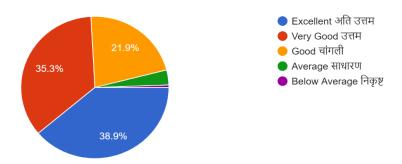
5. Skills in explaining the topic

1,737 responses

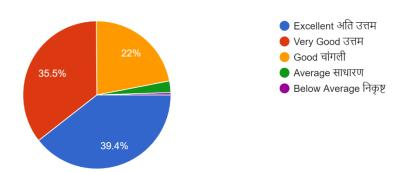


6. General availability / Accessibility to students

1,737 responses



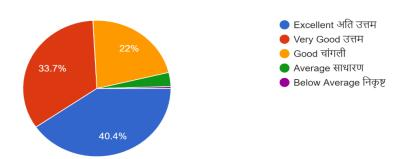
7. Clarity in approach / thinking





8. Attitude towards students: Friendly and Motivating

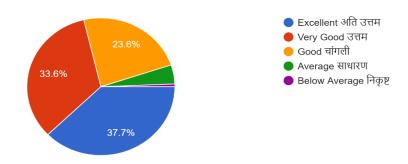
1,737 responses





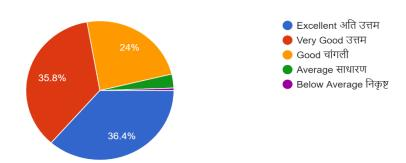
9. Willingness to help deserving students by taking extra lectures etc.

1,737 responses

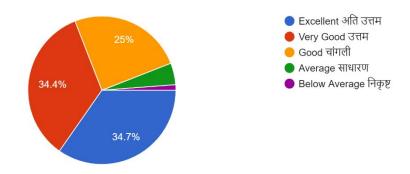


10. Attitude towards students the subject taught

1,737 responses



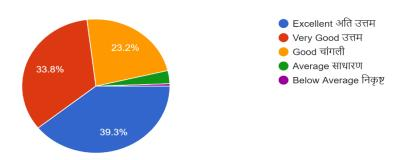
11. Usefulness in counselling: Personal matter/ career/ placement etc.



12. Skill in motivating students for extra-curricular activities

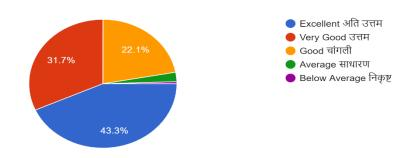
1,737 responses





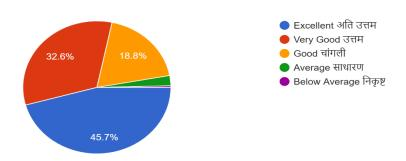
13. Teachers participation in organizing extra-curricular activities

1,737 responses

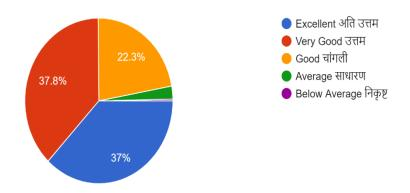


14. Command over the subject

1,737 responses



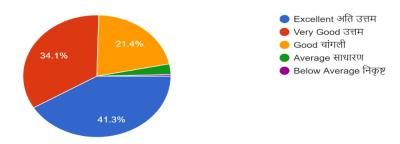
15. Use of case studies, illustrations, current events, anecdotes in teaching 1,737 responses





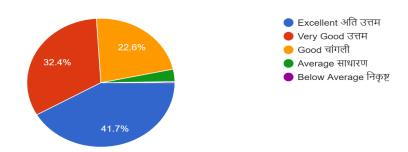
16. Readiness to resolve students doubts, questions etc.

1,737 responses

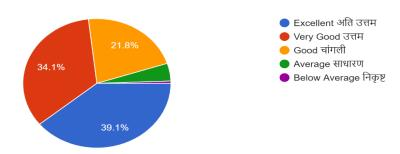


18. Skills in making the subject interesting

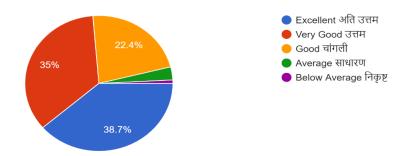
1,737 responses



19. frequency of asking short questions in the class while teaching $_{\mbox{\scriptsize 1,737 \, responses}}$



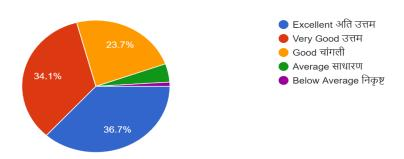
20. Use of interactive teaching- seminars, tutorials, quiz, assignments etc. $\ensuremath{\text{1,737}}$ responses



21. Frequency of giving references for further reading

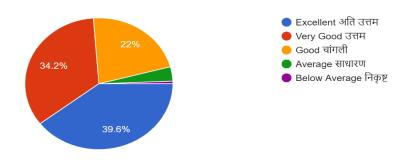
1,737 responses



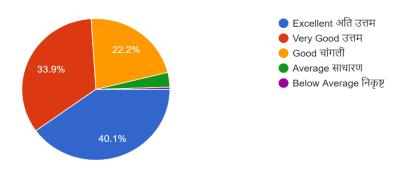


22. Conducting periodical tests/ questions-answer sessions.

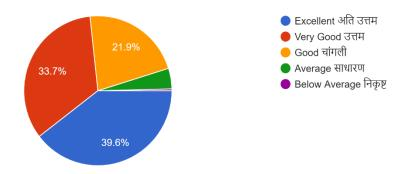
1,737 responses



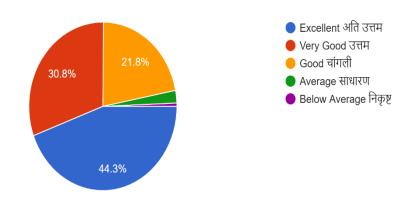
23. Practice of giving model questions at the end of a topic/ portion $_{\mbox{\scriptsize 1,737 \, responses}}$



24. Readiness to assess model answers submitted by students



25. Training and preparing students for college/ university examinations 1,737 responses







Acting Principal
Kanya Mahavidyalaya, Miraj.